



# MIDWEST RESTAURANT SUPPLY

# & KITCHEN SUPERSTORE

Main Office: 2705 W Hwy 30, Grand Island, NE 68803 800.652.9366 Kansas Office: 10917 Eicher Drive, Lenexa, KS 66219 800.652.9366

Email: info@mwrsupply.com • Website: mwrsupply.com





Looking for the right equipment every successful foodservice operation needs to chill, cook, and warm up food? Our **COOL IT DOWN** and **HEAT IT UP** sections offer a variety of refrigeration and cooking equipment to get the job done.

Check out our **EQUIPMENT ESSENTIALS** section for other equipment needs. Investing in a cold beverage machine, popcorn popper or nacho cheese dispenser not only increases your menu offerings, but are also popular choices for concession stands.

It's the perfect time of year for parties and events. Summer celebrations are just beginning! This is a great time to make sure you have the right equipment for your events.



Website: mwrsupply.com

# **MAXX COLD**

A Division of The Legacy Companies

# Reach-Ins

- · Stainless exterior and aluminum interior
- CFC-free polyurethane foam insulation
- 3 adjustable PE coated wire shelves per section
- Door locks and 4" diameter swivel casters
- Environmentally friendly CFC-free R134a refrigerant
- Digitally controlled temperature system
- Reversible, self-closing doors
- LED display

• 33.3"d x 83.5"h



REFRIGERATORS SOLID DOOR	WIDTH	DOORS	
MXSR-23FD	27"	1	\$1650.00
MXSR-49FD	54.1"	2	\$2410.00
FREEZERS SOLID DOOR			
MXSF-23FD	27"	1	\$2000.00
MXSF-49FD	54.1"	2	\$2931.00













# **U-Star Bottom Mount Reach-Ins**

- Stainless steel exterior and interior
- Precise digital controller with LED display
- Recessed door handle
- 6" casters (two with brakes)
- 25"d x 821/2"h
- 1 year parts and labor, 5 year compressor warranty

# Toll Free: 800-652-9366

# **PROBLEM • SOLUTION**

# **NEED TO CHILL?**

Use an appliance thermometer to be sure the refrigerator temperature is consistently 40°F or below and the freezer temperature is 0°F or below.

Refrigerate or freeze meat, poultry, eggs, seafood, and other perishables within 2 hours of cooking or purchasing. Refrigerate within 1 hour if the temperature outside is above 90°F.

Never thaw food at room temperature. There are three safe ways to defrost food: in the refrigerator, in cold water, and in the microwave.

Always marinate food in the refrigerator.

At the end of service, store food in shallow containers for quicker cool-down.

To learn more visit: www.fda.gov

NARROW DEPTH				
REFRIGERATOR	WIDTH x DEPTH	DOORS	SHELVES	
USRF-1D/19	29" x 25"	1	3	\$1198.00
FREEZER				
USFZ-1D/19	29" x 25"	1	3	\$1320.00
STANDARD DEPTH REFRIGERATORS	H WIDTH x DEPTH	DOORS	SHFLVES	
USRF-1D	29" x 32"	1	3	\$1542.00
USRF-2D	54" x 32"	2	6	\$2390.00
FREEZERS				
USFZ-1D	29" x 32"	1	3	\$1630.00
USFZ-2D	54" x 32"	2	6	\$2539.00

# Commercial Series Reach-Ins

- · Stainless steel exterior front and sides
- · Stainless steel interior
- Solid state digital controller with temperature alarms and LED display (Fahrenheit or
- Full length aluminum, flush mount door handle
- 4" casters (two with brakes)
- 33¾"d x 79½"h
- 3 year parts and labor, 5 year compressor warranty

REFRIGERATORS	WIDTH	DOORS	SHELVES	
CR1S-FS*	271/2"	1	3	\$2271.00
CR2S-FS*	55"	2	6	\$3024.00
FREEZERS				
CF1S-FS	271/2"	1	3	\$2839.00
CF2S-FS* *ENERGY STAR®	55"	2	6	\$3982.00

CF2S-FS











# Undercounter Reach-In Refrigerator

- · Stainless steel exterior front, sides and top
- Energy efficient, one-piece ABS interior liner
- · Stainless steel exterior door with aluminum interior liner is field reversible
- Environmentally friendly cyclopentane insulation
- · Electronic controls with LED temperature display and audio/visual alarm
- 24.5"d x 32.7"h
- 3 year parts and labor, 5 year compressor warranty

WIDTH

• 115V

	VVIDIII	DOONO	OFILLVL	.0
HR24A	23.4"	1	3	\$1047.00

SHELVES

DOORS











# **Undercounter Refrigerators**

- Stainless steel interior and exterior sides and top
- · Glass door is energy efficient, multi-pane, argon filled
- Spring assisted self-closing door with stay open feature
- One piece, full length chrome handle
- Single door with 1 adjustable shelf
- 27"w x 30"d x 33%"h
- 3 year parts and labor, 5 year compressor warranty
- 115V



CRMR27 Solid Door, 4" Casters CRMR27-GLP-01 Glass Door, 21/4" Casters

\$1361.00 \$2042.00

Website: mwrsupply.com



Ready to learn more about these great products?

PLAY VIDEO

# Glass Door Merchandisers

- Large glass doors are energy efficient Low-E multi-pane glass
- · White epoxy coated shelves
- LED illuminated exterior canopy
- · Energy efficient vertical LED interior lights illuminate products on display
- Silver painted aluminum exterior with white steel interior and stainless steel floor
- Environmentally friendly CFC-Free polyurethane insulation with cyclopentane blowing agent
- 2" leveling legs
- 29¾"d x 78"h
- 3 year parts and labor, 5 year compressor warranty


	WIDTH	DOORS	SHELVES	
RM-26	30"	1	5	\$2013.00
RM-49	60"	2	10	\$3105.00



RM-49











A Division of The Legacy Companies

# Maxx Cold X-Series Glass Door Merchandisers

- · Powder coated steel exterior
- Powder coated steel interior top and sides, S/S floor
- Electronic thermostat and digital LED temperature display for accurate control and easy reading
- Self-closing hinged doors with double-pane (refrigerators) or triple-pane (freezers) glass
- LED lighting
- · Available in Black or White exterior
- 32"d x 79"h
- 1 year parts and labor and additional 4 year compressor (part only) warranty

REFRIGERATORS	WIDTH	DOORS	SHELVES		FREEZERS	WIDTH	DOORS	SHELVES	
MXM1-23R	27"	1	4	\$1595.00	MXM1-23F	27"	1	4	\$2250.00
MXM2-48R	54"	2	8	\$2299.00	MXM2-48F	54"	2	8	\$3295.00
MXM3-72R	81"	3	12	\$3680.00	MXM3-72F	81"	3	12	\$4692.00

Toll Free: 800-652-9366

Email: info@mwrsupply.com

# Sandwich Prep Tables

- · Stainless steel interior and exterior front, sides and top
- Polycarbonate plastic 1/6 size, 4" deep pans included
- 1/2" thick full length white polyethylene cutting board
- Standard with 6" casters (two with brakes)
- 30"d x 45½"h
- · 3 year parts and labor warranty
- 5 year compressor warranty

	WIDTH	DOORS	SHELVES	PAN CAPACITY	
CRMR48-12	48"	2	2	12	\$2481.00
CRMR60-16	60"	2	2	16	\$2565.00
MEGA TOP MODELS					
CRMR48-12M	48"	2	2	12	\$2726.00
CRMR60-24M	60"	2	2	24	\$3024.00







# **U-Star Chef Bases**

- · Heavy-duty stainless steel top, front and sides
- · Stainless steel floor and liner inside the cabinet
- Removable heavy duty stainless steel drawers, slides and rollers
- 4" locking casters
- 32"d x 25"h
- 1 year parts and labor, 5 year compressor warranty

	WIDTH	DRAWERS	FULL SIZE PAN CAP.	
USCB-36	36"	2	2	\$1623.00
USCB-52	54"	2	6	\$1830.00
USCB-72	72"	4	8	\$2362.00





# Refrigerated Chef Bases

- Exterior cabinet construction consists of stainless steel front, sides and top
- · Stainless steel drawer facings, linings and frames
- · Electronic thermostat with external digital LED display
- · Casters. 2 with lock
- 32"d x 26"h
- ⅓ hp
- · 2 year parts and labor warranty and 5 year compressor warranty

ARCB60 ARCB72

ARCB48

- 2 38" 50" 2
  - \$1949.00 \$2425.00 2 62" 72"





# • Two towers and two faucets

- per tower
- · Stainless steel interior
- · Black powder coated steel exterior front and sides
- Electronic thermostat with digital LED display
- 24.09"d x 39.59"h
- Two year parts and labor warranty and 5 year compressor warranty

	WIDTH	DOORS	
ADD48R-2	49"	2	\$1749.00
ADD60R-2	61"	2	\$1929.00
ADD72R-2	73"	3	\$2229.00





# **COOL IT DOWN**



# Ice Cream Dipping Cabinets

- Flat, tempered clear glass sliding lids
- Interior LED lights
- Tempered glass sneeze guard
- Molded plastic lid frame heated to prevent frost or ice build up
- External digital thermometer display
- · Exterior is white, zinc coated, baked on enamel steel · Interior is painted white

powder coated steel

• 27"d x 53"h

	TUBS	TUBS (STORAGE)	WIDTH	
MXDC-4	4	2	31½"w	\$1450.00
MXDC-8	8	6	51½"w	\$1870.00
MXDC-12	12	10	70½"w	\$2495.00
	Ü	-	,	











A Division of The Legacy Companies

# Mobile Ice Cream Freezers

- Flat, tempered clear glass sliding lids
- Interior LED lights
- · Molded plastic lid frame heated to prevent frost or ice build up
- · External analog thermometer display
- Bottom defrost drain w/plug
- Exterior is white, zinc coated, baked on enamel steel
- · Interior is painted white powder coated steel
- 27"d x 33"h

	TUBS	(STORAGE)	WIDTH	
MXF31F	4	2	31½"w	\$965.00
MXF52F	8	6	52"w	\$1150.00
MXF71F	12	10	71"w	\$1470.00



MXF31F









Door lifts up or slides in, so it's out of the way





# Self-Contained Ice Machine

Toll Free: 800-652-9366

- · Ideal for any undercounter or bar application
- Front breathing inlet and discharge allows installation in tight spaces
- · Front access to ice
- · Electroless nickel-plated evaporator
- Corrosion-resistant stainless steel exterior with plastic door and bin liner
- . Stores 125 lb of ice
- 24.8"w x 20.7"d x 36.7"h

\$2299.00



- A top-shelf choice for ice that matches your top-shelf cocktail
- Front access to ice
- Front breathing
- Corrosion-resistant stainless steel exterior
- Stores 60 lb of ice

NSE

• 24.8"w x 20.7"d x 36.7"h

ITEM # \*ICE PRODUCTION KD-110 110 lb Ice/Day \*Based on 70°/50° ambient/water temps

\$1651.00

ITEM # \*ICE PRODUCTION SC201 150 lb Ice/Day \*Based on 70°/50° ambient/water temps

# **COOL IT DOWN**

# **Undercounter Ice Machines**

- · Self-contained with built-in ice bin
- Durable stainless steel exterior
- Swing-style field reversible door
- 141/8"w x 225/8"d x 331/2"h
- Air-cooled

ICF



ICE PRODUCTION/ STORAGE 24 HOURS AM-50BAJ<sup>†</sup> 22 lb 55 lb

C-80BAJ 80 lb 22 lb

\*Based on 70°F air and 50°F water temperatures † ETL Listed

\$1790.00

\$2600.00

# Slim-Line Modular **Crescent Cubers** and Storage Bins

- · Durable stainless steel exterior
- · Individual crescent shaped cubes
- Protected by H-Guard Plus Antimicrobial Agent
- CycleSaver™ Design fewer cycles for less wear and tear
- EverCheck™ alert system tells when unit needs service
- Air-cooled

B300PF

*†ENERGY STAR®* 

Stackable

Air cooled

• R-404A refrigerant

KM-515MAJ with B300SF bin sold separately NSF

(0)

CUBERS KM-340MAJ† KM-515MAJ†	WIDTH 22" 22"	ICE PRODUCTION* PER 24 HOURS 404 lb 517 lb	\$2460.00 \$2790.00
BINS	WIDTH	ICE STORAGE	

300 lb

• 3 year parts and on-site labor, 2 additional years extended compressor and evaporator warranty (part

\$870.00



22"

\*Based on 70°F air and 50°F water temperatures

Modular Ice Maker

· Stainless steel construction

Automatic cleaning cycle

• 30"w x 24"d x 21"h

• Produces half-dice ice cubes

Ice bins available. Please contact your sales representative.







MIM475H 475 lb Ice Production/Day\* \*Based on 70° air and 50° water temperature in a 24 hour period

\$2040.00





C-80BAJ - Produces cubelet style mini cubes



AM-50BAJ - Produces top-hai style full cubes

# Sanitary Cubelet Ice Machine/Dispenser

- Air cooled
- · Dispenses ice and water
- CleanCycle12™ every 12 hours, unit performs 15 minute purge to clean itself
- Durable stainless steel exterior
- R-404A refrigerant
- Protected by H-GUARD Plus antimicrobial agent
- 16%16"w x 241%"d x 3111/16"h
- 10 lb ice storage capacity
- · 3 year parts and labor warranty

# DCM-270BAH

288 lb Ice Production\* Per 24 hr

\*Based on 70°F air and



50°F water temperatures Shown with optional stand







- · Stainless steel exterior
- Storage bin
- Produces a slanted ice cube
- · Air-cooled condenser
- · Designed for household or commercial use
- For freestanding or built-in undercounter applications
- 260 lb ice production per
- 24 hours\*
- 75 lb ice storage bin
- 24"w x 24"d x 39"h
- 3 year parts and on-site labor, 5 year compressor and evaporator warranty (part only)





\$1680.00 Full Dice Cube







WF SERIES WAVE FLAME DECK OVEN





# **Ovens**

Marsal's signature beauty through industrial design will make your oven the centerpiece of your restaurant. All Marsal ovens are designed to maximize power, spread heat evenly throughout the baking chamber, and provide you with the crispiest, most delicious bake for your product.

The exclusive left-to-right burner design, two-inch thick stone, and signature industrial style is what separates Marsal from the competition. Our innovative baking chamber eliminates hotspots so you never have to rotate your pie. Choose the model that is right for your establishment. Marsal deck ovens are available in a variety of styles and sizes and most are stackable to 2 or 3 decks.

PLEASE CONTACT YOUR SALES REPRESENTATIVE FOR ADDITIONAL INFORMATION.

**Call For Pricing** 





CT SERIES COUNTERTOP DECK OVEN

# Mid-Range Series

# Zephaire Full Size Convection Ovens

- · Stainless steel front, top, and sides
- · Porcelainized extra depth interior
- · Dual pane thermal glass windows
- · Solid state controls with temp range of 200° to 500°F
- Five chrome-plated racks
- Holds (5) 18" x 26" pans
- Adjustable 25" S/S legs
- 2-speed fan, 1/3 hp
- 381/4"w x 367/8"d x 57"h
- 2 year parts and labor warranty, 3 year limited oven door warranty

FLECTRIC

ZEPHAIRE-100-E Standard Depth Oven, 208V, 11kW \$3995.00

GAS

ZEPHAIRE-100-G-ES Standard Depth Oven, 45,000 Btu

\$4295.00







# **Economy Series - ENERGY STAR Qualified**

# **Full Size Electric Convection Ovens**

- Fully welded angle iron frame
- · Stainless steel dependent doors with dual-pane thermal glass windows
- · Solid state manual controls
- Accommodates (5) 18" x 26" full size baking pans per oven, rack positions
- 25" stainless steel legs
- 381/4"w x 367/8"d x 57"h
- 2 year parts and 1 year labor warranty

**ELECTRIC** 

BDO-100-E 208V, 11kW, 1/2 hp \$3545.00

GAS

BDO-100-G-ES 45,000 Btu, 3/4 hp \$3545.00



# **Economy Series**

# **Full Size Gas Convection Oven**

- Fully welded angle iron frame
- · Stainless steel dependent doors with dual-pane thermal glass windows
- · Solid state manual controls
- Holds five 18" x 26" pans
- 25" stainless steel legs
- 381/4"w x 367/8"d x 57"h
- 1 year parts and labor warranty

SHO-100-G

50,000 Btu, 1/2 hp

\$3095.00





# Mini Rotating Rack Ovens

- Fully welded angle iron frame with double pane tempered glass doors
- · Digital control with 6 programmable presets, steam vent control, blower delay and separate bake and steam
- Holds 8 full size sheet pans (based on 4" adjustable slide spacing)

**BLODGETT** 

- 2 speed blower motor, ¾ hp
- Adjustable rack spacing
- 2 year parts and 1 year labor warranty

Shown with optional stand



XR8-E XR8-G

110,000 Btu

18kW

**Call For Pricing** 



# **Turbo-Steam Electric Boilerless Countertop Convection Steamer**

- No plumbing required
- · Just pour water in and you're ready to cook
- 316 stainless steel cooking chamber
- · Steam shuts off when door is open
- 9kW, 208/220/240V



TS-3E

(3) 12" x 20" x 21/2" Pan Capacity

\$4994.00

(5) 12" x 20" x 21/2" Pan Capacity TS-5E

\$5392.00

# EcoTech Plus® Atmospheric Steamers

- Integrated filtration system
- Built-in water management system
- Reduces water usage saving over 100 gal of water per hour
- Unique Steam-On-Demand feature
- · Deliming ports for each generator
- · Each cooking compartment will accommodate:
  - (9) 12" x 20" x 1" deep pans (5) 12" x 20" x 2½" deep pans (3) 12" x 20" x 4" deep pans
- 24"w x 33"d x 761/4"h

ETP-10G Gas, 84,000 Btu, CSA Gas

ETP-10E Electric, 20kW, CSA

Call for **Pricing** 





# **Universe Plus Tilting Skillets**

- Fully polished 304 stainless steel cooking surface with aluminum core
- · Heavy-duty spring assist cover with condensate vent
- · Features a manual tilt mechanism, easy-pour lip, removable grease strainer and 60-minute timer
- 100° to 450°F temperature range • 5/8" thick stainless steel clad plate
- · Available in gas or electric with open or closed base, 30 or 40 gallon capacity

Call for Pricing





# Gas Connector Kits

- Complete kits include: gas connector, quick disconnect, gas valve, restraining kit, (2) 90° elbows
- Stainless steel hose with antimicrobial PVC-coated protective layer
- · Welded construction for added durability
- Designed to be used with stationary and caster-mounted equipment

M7536K 3/4" ID x 36" long Hose M7548K 3/4" ID x 48" long Hose \$145.00 \$165.00

Toll Free: 800-652-9366



# Gas Deck Oven

- Top, sides and back are made of 20 gauge stainless steel
- 33" depth fits in line with other equipment
- 300° to 650°F throttling thermostat

• 8" deck heights with 11/2" thick Cordierite hearth decks

• 33"d x 55"h

WIDTH BTU

151 48" 48,000 \$7745.00



# **Ventless Conveyor Oven**

- All stainless steel exteriors
- 150° to 550°F thermostat
- Removable conveyor section
- Adjustable conveyor speed (1 to 18 min. exposure time)
- Reversible conveyor direction
- · Adjustable legs
- 48"I x 18"w conveyor
- 1 year limited parts
- and labor warranty
- 63.83"w x 35.22"d x 17.6"h
- 208/240V





# Speed Oven

- Microwave/impingement speed cooking technology
- 304 stainless steel cavity
- 150° to 525°F temperature range
- 1 basket, 1 tray, 2 oz cleaner, 2 oz shield, and 1 peel included
- 1 rack/position
- 208/240V

E300 223/4"w x 33"d x 201/8"h \$9045.00

# Gas Combi Oven

• CombiStar CombiCare all-in-one package includes:

Reverse osmosis water system Certified installation Gas install kits Container of oven Chef training cleaner and oven Preventive maintenance brightener

- ECO Washing and ECO Cooking Functions to reduce energy and water consumption
- ADC patented drain cleaning system
- · Multicore Probe that features five-point multi-sensor technology
- · Available in Natural or LP
- 3 year warranty when purchased with CombiCare package

FX82G3T

(8) 18 x 26 full size sheet pan or (16) 12 x 20 hotel pan capacity

**Call for Pricing** 



# **Tube Fired** Gas Fryers

- Stainless steel tank, front, door and sides
- Two twin size baskets
- · Solstice burner/baffle design increases cooking production and lowers flue temperature
- · Uses less gas with the same production rate as comparable models
- 9" adjustable legs
- 18" x 17" frying area

VF35S







OIL CAPACITY BTU/HR VF35S 35 lb

65 lb

\$1599.00 70,000 \$2396.00 95.000

133-1008

<del>middiddon</del>

Рітсо

# **Electric Fryer**

- Stainless steel tank, front, door, sides and splash back
- Welded tank with an extra smooth peened finish
- · Electric thermostat with front panel ON/OFF switch
- Two twin size baskets
- 35 lb oil capacity
- 6" adjustable legs
- Removable basket hanger for easy cleaning
- 14" x 14" frying area
- 208V



# 133-1009 Portable Griddle Tops

- For use on commercial range gas burners, open fires, outdoor grills
- Heavy gauge 3/16" steel
- Heat-resistant handles
- · Not for use on electrical equipment
- 1" lip

133-1008

133-1009

VF65S

Covers 2 Burners, 101/2" x 227/16"

Covers 4 Burners, 227/16" x 227/16"

\$85.00 \$132.00



Reversible Griddle

Cast iron



· Covers 2 burners



# Carbon Cure™ Oven/Grill Degreaser

- Non-caustic, grease and carbon remover
- · Good for cleaning baked-on grime
- · Rinses clean in as little as 5 minutes
- Ready-to-use formula

143-1173 32 oz Spray Bottle

143-1172 1 gallon Bottle · Product will not foam without foaming sprayhead

\$19.00

\$28.00

143-1173 143-1172 Ready to learn more about these great products? PLAY VIDEO



# Premium Quality Cookline Equipment

- Improved Performance
- · High Efficiency
- Dependable Service



## CHARBROILERS

Heavy-duty, hard-chromed, free floating rods provide defined brand marks for great taste and presentation

## GRIDDI ES

Thick, stainless steel griddle surface with thermostatic controls to create the perfect sear

**Call for Pricing** 



# **Heavy Duty Gas Hotplates**

- Stainless steel front and sides
- Two cast iron burners for
- every 12"
- Separate gas valves for each burner

- ¾" rear NPT gas inlet
- 5" adjustable legs

	WIDTH	BURNERS	BTU	
BDCTH-12	12"	2	50,000	\$389.00
BDCTH-24	24"	4	100,000	\$610.00
BDCTH-36	36"	6	150,000	\$818.00



# **Black Diamond Gas Griddles**

- Fully welded stainless steel front bullnose and backsplash
- One stainless steel burner for every 12" of width
- 5%" thick steel griddle plate (3/4" for BDECTG-48)
- ¾" rear NPT gas inlet
- 5" adjustable legs

WIDTH	BURNERS	BTU	
16"	1	30,000	\$423.00
24"	2	60,000	\$656.00
36"	3	90,000	\$872.00
48"	4	120,000	\$1187.00
	16" 24" 36"	16" 1 24" 2 36" 3	16" 1 30,000 24" 2 60,000 36" 3 90,000





# **Black Diamond Gas Charbroilers**

- Fully welded stainless steel front bullnose and backsplash
- Separate gas valves for each burner with standing pilot ignition system
- Removable stainless steel drip tray
- 3/4" rear NPT gas inlet
- 5" adjustable legs

	WIDTH	BURNERS	BTU	
BDECTC-16/NG	16"	1	30,000	\$467.00
BDECTC-24/NG	24"	2	60,000	\$686.00
BDECTC-36/NG	36"	3	90,000	\$921.00
BDECTC-48/NG	48"	4	120,000	\$1191.00





**Microwaves** 

GEW1000D



A Division of The Legacy Companies



- · Stainless steel body and cavity • Heavy duty metal handle and
- durable interlock system
- LED display
- 1.0 cu ft
- 1000W
- 20"w x 14"d x 12"h

GEW1000D

Dial

\$230.00

\$240.00 **GEW1000E** Digital

# Commercial **Induction Ranges**

eurodib

• 13"w x 16½"d x 4"h



IHE3097-120 IHE3097-220 120V, 1800W

240V, 3000W

\$270.00

\$320.00





# Krampouz® Electric Crepe Maker

- Round, stainless steel frame with cast iron plate
- 16" dia cooking surface
- Thermostatic control 120° to 570°F



# eurodib

# Krampouz® Waffle Maker

- Durable stainless steel frame with protected controls
- Single 90° opening
- Thermostatic control 122° to 572°F
- Dishwasher-safe removable plates
- 2 waffles
- 1440W
- 7.2" x 4.4" x 1.1"h
- 1 year parts and labor warranty

WECCBCAS 4 x 6 Brussels Style

\$860.00







# Slush Machines

- Cylindrical evaporator constructed of onepiece stainless steel
- CFC free cooling system
- 21"I x 33"h
- Each tank has 2.6 gal (10 liter) capacity

\$1247.00 OASIS1 1 Tank, 8"w \$1944.00 2 Tanks, 16"w OASIS2 \$2724.00 3 Tanks, 24"w OASIS3

# Juice Dispensers

- · High chilling capacity for quick and efficient production
- Stainless steel body nontoxic, clear polycarbonate bowl and lid

CD1J 1 Bowl, 81/4"w CD2J 2 Bowls, 151/4"w CD3J 3 Bowls, 231/4"w CD4J 4 Bowls, 31"w

- 12 liter (3 gal) bowl capacity
- Delrin stainless steel paddles
- 161/2"d x 251/2"h

\$620.00 \$999.00 \$1055.00 \$1182.00





# Compact Refrigerated **Countertop Prep Units**



- · Completely self-contained
- Includes pan supports and ½ size pans and covers

ACP8SQ

- Temperature range 33° to 41°F
- 25¾ "d x 91/8 "h

• 1 year parts and labor warranty WIDTH PAN CAPACITY

\$745.00 ACP4SQ 15" 4 \$825.00 271/2"

Remote display with wall

mounting bracket

# **Heavy-Duty Digital Receiving Scale**

- Digital display in ounces, pounds or kilograms
- 12" x 15" stainless steel platform
- Tare feature

280-1564 400 lb Capa



• Includes: printer cable,

weight-to-gallons chart;







# Nacho Cheese Dispenser

- Dispenses cheese or chili
- Keeps a backup bag preheated for rush times
- Peristaltic pump dispenses every last drop

  Additionable 0 button
- Adjustable, 3-button dispensing control

**GS1555** 17"w x 10"d x 28"h









# Popcorn Popper & Cart

- Removable, stainless steel kettle
- Heated corn deck keeps popped corn fresh and warm
- Super compact for the tightest spaces
- Tempered glass and powdercoat paint
- Vintage-style cart catches the eye for impulse sales

**GS1504** 4 oz Popper, 17½"w x 18"d x 24½"h

**GS1504-C** Cart, 19"w x 18"d x 29"h

\$456.00





Toll Free: 800-652-9366

# **EQUIPMENT ESSENTIALS**

# **Planetary Mixers**

- · Designed specifically for heavy-duty mixing applications
- 3-speed
- · Heat-treated carbon-steel gears
- The grease packed ball bearing and air cooled motor ensure quiet and efficient, continuous operation
- Manual bowl-lift
- Includes: stainless steel bowl, bowl guard w/magnetic lock, spiral dough hook, flat beater and wire whip

\$785.00 **GEM110** 10 qt \$1110.00 **GEM120** 20 qt \$2362.00 GEM130 30 at





# Planetary Mixer

- Variable-speed transmission enables the operator to change speeds without having to stop
- Slicer, shredder and meatgrinder attachments available

SRM20+ 20 qt

- Includes a stainless steel bowl, safety guard, batter beater, dough hook, wire whip, ingredient chute, bowl scraper attachment and #12 PTO hub
- 115V, ½ hp
- Made in USA



A Division of The Legacy Companies





# Easy Chopper 3<sup>™</sup>

- New engineered nylon-based resin push block is more durable
- A higher, wider base can sprawl over a standard 1/3 or 1/6 size 6" deep food pan
- Commercial-grade aluminum construction and high-tension stainless steel blades
- 41/4" square cutting area

1/4" Square Cut 57500-1 57500-2 %" Square Cut 57500-3 1/2" Square Cut 57500-4 1" Square Cut 57500-5 1/4" Slice %" Slice 57500-6 57500-7 1/2" Slice



nemco FOOD EQUIPMENT



# Ingredient Bin

- Durable smooth structural plastic
- Rounded corners for easy cleaning
- Fits conveniently under countertops
- Dedicated scoop prevents cross-contamination
- · Clear plastic lid ensure easy identification of ingredients
- 3" smooth rolling non-marking casters
- 13"w x 29"d x 28"h

IB-1329/28H/21GAL

21 gal \$149.00

# **Economy Manual Gravity Feed Slicers**

- · Compact size is ideal for operations where space is premium
- Built-in knife sharpener
- Full knife ring guard
- · High torque belt and pulley drive offers greater efficiency, without the need for higher horsepower
- · Chrome-plated, high carbon hollow-ground steel knife
- · Anodized and stain-resistant cast aluminum body
- 110V or 220V models available

GSE010 10" Blade, 1/5 hp

**GSE012** 12" Blade, 1/3 hp





\$452.00

\$530.00







inivex



# Economy Light Duty Manual Slicers

- · Sanitary polished and anodized aluminum construction
- · Precision slicing German hollow ground blade
- Max slice thickness of 0.5"
- Top mounted, easy-to-use sharpener
- · Carriage detaches for easy washing/ sanitizing
- 115V, 1/4 hp motor

\$956.00 4610 10" Blade \$1104.00 12" Blade 4612

# Stainless Steel Work Tables

- 16 gauge stainless steel top and base
- · Top is sound deadened
- Adjustable bullet feet
- Shipped knocked-down, easy-to-assemble

WITH ADJUSTABLE S/S SHELF

\$374.00 48"l x 30"w x 35¾"h ST6-3048SSK \$441.00 ST6-3060SSK 60"l x 30"w x 35¾"h WITH ADJUSTABLE BRACING

\$373.00 ST6-3048SBK 48"l x 30"w x 35¾"h \$403.00 ST6-3060SBK 60"l x 30"w x 353/4"h

# Maple Top Work Tables

- 16 gauge type 304 stainless steel base
- 1¾" thick maple top with oil finish
- · Adjustable bullet feet
- Shipped knocked down, easy-to-assemble

WITH ADJUSTABLE S/S SHELF

\$373.00 **SNS08** 48"I x 30"w x 351/4"h \$426.00 SNS09 60"I x 30"w x 351/4"h

WITH ADJUSTABLE BRACING

\$351.00 SNB08 48"I x 30"w x 351/4"h \$395.00 SNB09 60"l x 30"w x 351/4"h

Toll Free: 800-652-9366









# M-Series Walk-In Strip Doors

- For light duty traffic on walk-in coolers, freezers and personnel doors
- Fits doorways up to 36"w x 78"h
- Mounting hardware and brackets can be installed quickly
- · Easy to install and replace strips
- .080" thick PVC strips

M106-PR-4080 6"w Strips M108-PR-4080 8"w Strips

Your Choice!





# Curtronizer® Strip Doors

- Low temp polar reinforced PVC strips remain flexible to -20°F
- · Limited lifetime warranty on hardware
- Provides significant energy savings
- · Easy to install and replace strips
- Fits doorways up to 36"w x 78"h
- .080" thick PVC strips

CZN-6-PR-4080 6"w Strips

CZN-8-PR-4080

Your Choice! \$9400

# Air-Pro® Series Air Curtains

- For interior mounting only with door heights up to 8'
- Reduces energy costs substantially
- · Stops outside drafts, flying insects and airborne pollutants
- · Re-circulates warm air inside the building
- Housing, grill and nozzle are 300 grade stainless steel

8"w Strips

• Built-in high/low switch for 2 speed motor

\$515.00

\$560.00

- One year warranty on parts
- Shown in stainless steel
- 120V



AIR VOLUME (CFM) DOOR WIDTH 36" AP-2-36-1-SS 1220 High, 990 Low

42" AP-2-42-1-SS 1360 High, 1100 Low AP-2-48-1-SS 1860 High, 1520 Low 48"









# **EQUIPMENT ESSENTIALS**

# **Full Size Heater Proofers**

- · Constructed of anodized aluminum extrusion
- Bottom heating/proofing modules are made from die formed aluminum and are easily removed for cleaning
- Controls are simple to operate
- Easy-to-read LED display
- Come with corner bumpers and 5" swivel casters, the front two are equipped with locks to keep the cabinet in place during use
- 22.83"w x 33.27"d x 67.64"h



INSULATED	DOORS	RACK POSITIO	ONS
HPIDS-6834	Dutch Solid	34	\$1740.00
HPIC-6836	Clear Polycarbon	nate 36	\$1270.00
HPIS-6836	Full Solid	36	\$1380.00
NON-INSULATED			
HPC-6836	Clear Polycarboi	nate 36	\$1008.00













- Heavy duty aluminum construction
- · Forced air design

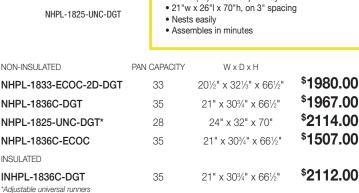
**10**0

HPC-6836

- Dual proof/heat control, equipped with read-out LED display
- Proof mode: 95% RH at 110°F
- Heat mode: Max temp 180°F

NHPL-1836C-ECOC

- Hold up to 18" x 26" pans Cabinet door opens at 270°
- Cabinet doors have aluminum frame and lexan window
- · Removable digital drawer
- 120V





# **Nesting Knock-Down** Pan Rack

- All-welded aluminum 1" tubular construction
- 5" polyurethane swivel stem casters
- Holds (20) 18" x 26" pan trays

Email: info@mwrsupply.com Toll Free: 800-652-9366

# **EQUIPMENT ESSENTIALS**

# Wire Shelving

- High gloss epoxy finish
   Poly-Green™ features NexGard antimicrobial agent protection
- 600-800 lb capacity per shelf
- Suitable for wet or dry applications

- Black Epoxy: 7 year warranty against rust or corrosion
   Poly-Green™: 15 year warranty against rust or corrosion
- Silver EP: 7 year warranty against rust and corrosion • Poly-Z-Brite: 15 year warranty against rust and corrosion





Website: mwrsupply.com

BLACK SHELVES 18" WIDE  \$1836B 36" \$18.00 \$1848B 48" \$23.00 \$1860B 60" \$27.00 \$1872B 72" \$32.00	\$2448B 48"  <b>\$27.00</b> \$2460B 60"  <b>\$34.00</b>	POLY-GREEN™ SHELVES 18" WIDE  \$1836G 36" \$21.00 \$1848G 48" \$28.00 \$1860G 60" \$33.00 \$1872G 72" \$37.00	POLY-GREEN™ SHELVES 24" WIDE  \$2436G 36" \$27.00 \$2448G 48" \$33.00 \$2460G 60" \$41.00 \$2472G 72" \$48.00
BLACK POSTS <b>P63B</b> 63"I <b>\$7.00</b>	P74B 74"I \$8.00	POLY-GREEN™ POSTS P63G 63"I <sup>\$</sup> 10.00	P74G 74"I <b>\$11.00</b>
SILVER SHELVES 18" WIDE  \$1836EP 36"   \$1848EP 48"   \$1860EP 60"   \$1872EP 72"   \$32.00	\$2448EP 48"  \$27.00 \$2460EP 60"  \$24.00	POLY-Z BRITE SHELVES  18" WIDE  \$1836Z 36" \$21.00  \$1848Z 48" \$28.00  \$1860Z 60" \$33.00  \$1872Z 72" \$37.00	POLY-Z BRITE SHELVES 24" WIDE  \$2436Z 36"   \$27.00  \$2448Z 48"   \$33.00  \$2460Z 60"   \$41.00  \$2472Z 72"   \$48.00
SILVER POSTS <b>P63EP</b> 63"I <b>\$7.00</b>	P74EP 74"  \$8.00	POLY-Z BRITE POSTS P63Z 63"I \$10.00	P74Z 74"I <b>\$11.00</b>

22











L21EKS SHOWN WITH OPTIONAL TABLE

High Temp Pass Through Dishwashers

- Stainless steel interior and exterior
- High temperature boosters
- · Stainless steel lower and upper rotating wash arms and rinse arms
- 3 washing cycles: 2, 3, 4 min
- Racks per hour: 30/20/15
- Rinse aid dispenser
- Detergent pump
- 1/2 gallon water per cycle
- 23.7"w x 29.7"l x 57.5"h
- Includes 2 baskets for dishes, 1 flat basket and 2 cutlery containers

L21EKS

Gravity Drain

\$4619.00 \$4994.00

L21EKDPS

Drain Pump

# **PROBLEM • SOLUTION**

# **DECIDING ON A DISHWASHER?**

Restaurants typically produce about 35 racks of dirty dishes per 100 meals served. Depending on the type of foodservice you operate, these numbers can vary. Fine-dining restaurants use more dishes per guest, while fast food establishments serve more guests but use fewer dishes. Washing pots and pans takes more time and should be considered when deciding on a commercial dish machine. It's customary to purchase a dishwasher that has 10-20% more capacity than you initially need.





A Division of The Legacy Companies

Rack and dishes sold separately











# Medium Volume Dishwasher

# Hood Type High Temperature Dishwasher

- · Heavy duty stainless steel interior and exterior
- 0.7 gal water usage per rack Built-in detergent and
- rinse-aid pumps
- 185°F sanitizing rinse every cycle
- Built-in 9000 watt booster heater
- 25%"w x 29"d x 55%"h

# Light Volume Dishwasher

# **Undercounter Dishwasher**

- · Heavy duty stainless steel interior and exterior
- 0.6 gal water usage per rack
- Built-in detergent and rinse-aid pumps
- 185°F sanitizing rinse every cycle
- Built-in 4500 watt booster heater
- 231/2"w x 24"d x 331/4"h

D-18 70 Racks/hour, 50 Second Cycle 30 Racks/hour, 2 Minute Cycle

\$5052.00

UC-18 30 Racks/hour, 2 Minute Cycle 20 Racks/hour, 3 Minute Cycle \$2525.00

Toll Free: 800-652-9366

Email: info@mwrsupply.com

# Medium Volume Dishwasher

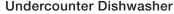
# Single Rack Dishwasher w/Booster

- High temperature sanitizing with built-in booster heater
- External Poly Pro scrap accumulator
- · Stainless steel construction

180S/C W/B Straight or Corner 180-VL Ventless







**STRAIGHT** 

CMA-180

- Top mounted controls
- All stainless steel construction
- Built-in booster heater and pumped drain
- Large 141/2" height clearance accommodates larger dishes and half size sheet pans

0

- Low water consumption
- 24"w x 25"d x 331/4"h

180 UC 30 Racks/hr \$5143.00



# **High Temperature Heat Recovery** Undercounter Glasswasher

- · Stainless steel upper and lower wash and rinse arms
- Soft Start feature lowers noise and reduces glass breakage
- · Reduces water vapor for under bar application
- 304 stainless steel construction
- .82 gallon of water per cycle
- Safe-T-Temp booster heater for a 70°F rise
- 180°F fresh water final rinse
- · Detergent and rinse aid chemical pumps
- 24"w x 27"d x 33%"h

181 VL 20 Racks or 600 Glasses/hr (30 glasses per rack)

\$6354.00



Website: mwrsupply.com



Toll Free: 800-652-9366

# **EQUIPMENT ESSENTIALS**



# Blender/ Dump Sinks

- Dump sink in rear
- 22" front to back depth
- Commercial series splash mounted faucet included

18-12BD

12"w,

10" x 12" Sink Area

\$415<sup>00</sup>

18-18BD

18"w,

10" x 14" Sink Area

\$416<sup>00</sup>





# Ice Bins

- Stainless steel construction
- Includes two 3-well bottle holders
- 12" deep bin

 Available with optional built-in 7 circuit cold plate for soda systems



18-24 24"| x 13½"w\* \$360.00 18-36 36"| x 13½"w\* \$459.00

with (7) Cold Plate Circuits

**18-24-7** 24"l x 16½"w\*

18-36-7 36"l x 16½"w\* \$985.00

\*Front to Back

\$894.00



(NSF.)



**BOWLS** 

- Embossed drainboards to keep glasses dry
- Complete with commercial series faucet, 1" drains and overflows

	201120	D1 1/ 11/ 12/ 0/ 11 12/0		
18-53C	(3) Center	(2) 12" Right & Left	60"	\$675.00
18-63C	(3) Center	(2) 18" Right & Left	72"	\$712.00

DRAINBOARDS

I FNGTH





# **Waste Drains**

- Drain outlet: 2" NPS male outer threads, 11/2" female inner threads
- · No adapter required
- Stainless steel strainer, flange and handle
- 11/4" overflow outlet with cap

\$44.00 22-204 31/2" Twist \$45.00 22-404 31/2" Lever \$27.00 22-540 Tool for Twist and

Lever Waste Drains

# **B-Series Compartment Sinks**

- 16 gauge 300 series stainless steel bowls and deck
- Stainless steel legs and bullet feet
- 14" deep bowl
- Includes front-toback adjustable stainless bracing
- 1 bowl. 1 drainboard

1B184-1D18R Right Drainboard 1B184-1D18L Left Drainboard



# **Pro-Bowl Hand Sinks**

- · All stainless steel construction
- One-piece deep drawn bowl, 14" x 10" x 5"d
- Wall mounting bracket, stainless steel, off set design
- 11/8" drain
- Splash-mount, 4" center, faucet included

PBHS-W-1410-P

No Side Splashes

\$111.00

PBHS-W-1410-P-SSLR

Left & Right Side Splashes

\$155.00

# Wall Mount Hand Sink

 With 2 deck mount faucet holes

· Includes mounting bracket

• Faucet holes are 4" on center

K-HS-1410-2DM-EW 14" x 10" x 5"d \$169.00



# IRECT DRAW BEER DISPENSER

PAGE 6

ADD48R-2

# s174900







# COOLITDOWN

Foodservice Equipment Dealer Network Exce

ALL PRICES ARE SUBJECT TO CHANGE. WE ARE NOT RESPONSIBLE FOR TYPOGRAPHICAL ERRORS OR OMISSIONS. ALL PRICES, UNLESS NOTED, DO NOT INCLUDE FREIGHT AND DELIVERY.

NOT ALL ITEMS ARE IN STOCK AND MAY NOT BE AVAILABLE. SOME ITEMS ARE SPECIAL ORDER AND ARE SUBJECT TO CASE PACK QUANTITIES ONLY PLEASE INQUIRE WITH YOUR SALESPERSON. DUE TO FLUCTUATIONS IN STAINLESS STEEL PRICING, SOME PRODUCT PRICING SUBJECT TO CHANGE WITHOUT NOTICE. IMAGES MAY NOT ACCURATELY REPRESENT ITEMS ON SALE, AND ARE MEANT FOR ILLUSTRATIVE PURPOSES ONLY.

# PRICES EFFECTIVE THRU SEPTEMBER 30, 2018



Kansas Office: 10917 Eicher Drive, Lenexa, KS 66219 800.652.9366 Main Office: 2705 W Hwy 30, Grand Island, NE 68803 800.652.9366 Email: info@mwrsupply.com • Website: mwrsupply.com

& KITCHEN SUPERSTORE

purchase of \$250 or more Expires September 30, 2018

Bring in this coupon to receive this great offer! Receive \$25 off with the



PERMIT NO. 55 ST. JOSEPH, MI **US POSTAGE** PRSRT STD

# GASCHARBROILER **BLACK DIAMOND**

PAGE 14

BDECTC-24/NG



Admiral Craft

